Lecture 4: The Cheeger Constant and the Spectral Gap

Radu Balan

Department of Mathematics, AMSC and NWC University of Maryland, College Park, MD

April 6, 2023

<ロト <四ト <注入 <注下 <注下 <

Spectral Theory ●000	Numerical Results	Proof of Concentration	Graph Partitions. Cheeger Constant

Eigenvalues of Laplacians $\Delta, L, \tilde{\Delta}$

Today we discuss the spectral theory of graphs. Recall the Laplacian matrices:

$$\begin{split} \Delta &= D - A \ , \ \Delta_{ij} = \begin{cases} d_i & \text{if} \quad i = j \\ -1 & \text{if} \quad (i,j) \in \mathcal{E} \\ 0 & \text{otherwise} \end{cases} \\ L &= D^{\#} \Delta \ , \ L_{i,j} = \begin{cases} 1 & \text{if} \quad i = j \text{ and } d_i > 0 \\ -\frac{1}{d(i)} & \text{if} \quad (i,j) \in \mathcal{E} \\ 0 & \text{otherwise} \end{cases} \\ &= D^{\#/2} \Delta D^{\#/2} \ , \ \tilde{\Delta}_{i,j} = \begin{cases} 1 & \text{if} \quad i = j \text{ and } d_i > 0 \\ -\frac{1}{\sqrt{d(i)d(j)}} & \text{if} \quad (i,j) \in \mathcal{E} \\ 0 & \text{otherwise} \end{cases} \end{split}$$

Ñ

Spectral Theory ●○○○	Numerical Results	Proof of Concentration	Graph Partitions. Cheeger Constant

Eigenvalues of Laplacians $\Delta, \iota, \tilde{\Delta}$

Today we discuss the spectral theory of graphs. Recall the Laplacian matrices:

$$\begin{split} \Delta &= D - A \ , \ \Delta_{ij} = \begin{cases} d_i & \text{if} \quad i = j \\ -1 & \text{if} \quad (i,j) \in \mathcal{E} \\ 0 & \text{otherwise} \end{cases} \\ L &= D^{\#} \Delta \ , \ L_{i,j} = \begin{cases} 1 & \text{if} \quad i = j \text{ and } d_i > 0 \\ -\frac{1}{d(i)} & \text{if} \quad (i,j) \in \mathcal{E} \\ 0 & \text{otherwise} \end{cases} \\ &= D^{\#/2} \Delta D^{\#/2} \ , \ \tilde{\Delta}_{i,j} = \begin{cases} 1 & \text{if} \quad i = j \text{ and } d_i > 0 \\ -\frac{1}{\sqrt{d(i)d(j)}} & \text{if} \quad (i,j) \in \mathcal{E} \\ 0 & \text{otherwise} \end{cases} \end{split}$$

Remark: $D^{\#}, D^{\#/2}$ denote the pseudoinverses of D and $D^{1/2}$ respectively.

Ñ

Spectral Theory ○●○○	Numerical Results	Proof of Concentration	Graph Partitions. Cheeger Constant
-	C 1 1 1		

Eigenvalues of Laplacians $\Delta, L, \tilde{\Delta}$

What do we know about the set of eigenvalues of these matrices for a graph G with n vertices?

- $\label{eq:alpha} \begin{tabular}{ll} \bullet & \Delta = \Delta^{\mathcal{T}} \geq 0 \mbox{ and hence its eigenvalues are non-negative real numbers.} \end{tabular}$
- 2 $eigs(\tilde{\Delta}) = eigs(L) \subset [0, 2].$
- 0 is always an eigenvalue and its multiplicity equals the number of connected components of G,

 $\dim \ker(\Delta) = \dim \ker(L) = \dim \ker(\tilde{\Delta}) = \#$ connected components.

Spectral Theory ○●○○	Numerical Results	Proof of Concentration	Graph Partitions. Cheeger Constant

Eigenvalues of Laplacians $\Delta, L, \tilde{\Delta}$

What do we know about the set of eigenvalues of these matrices for a graph G with n vertices?

 $\label{eq:alpha} \begin{tabular}{ll} \bullet & \Delta = \Delta^{\mathcal{T}} \geq 0 \mbox{ and hence its eigenvalues are non-negative real numbers.} \end{tabular}$

2
$$eigs(ilde{\Delta}) = eigs(L) \subset [0,2].$$

 0 is always an eigenvalue and its multiplicity equals the number of connected components of G,

 $\dim \ker(\Delta) = \dim \ker(L) = \dim \ker(\tilde{\Delta}) = \#$ connected components.

Let $0 = \lambda_0 \leq \lambda_1 \leq \cdots \leq \lambda_{n-1}$ be the eigenvalues of $\tilde{\Delta}$. Denote $\lambda(G) = \max_{1 \leq i \leq n-1} |1 - \lambda_i|$. Note $\sum_{i=1}^{n-1} \lambda_i = trace(\tilde{\Delta}) = n$. Hence the average eigenvalue is about 1. $1 - \lambda(G)$ is called *the absolute gap*. λG is called the *relative gap* and measures the spread of eigenvalues away from 1_{λ_i} .

Spectral Theory	Numerical Results	Proof of Concentration	Graph Partitions. Cheeger Constant
0000			

The absolute spectral gap $\lambda(G)$

The main result in [8] says that for connected graphs w/h.p.:

$$\lambda_1 \geq 1 - rac{\mathcal{C}}{\sqrt{ ext{Average Degree}}} = 1 - rac{\mathcal{C}}{\sqrt{\mathcal{p}(n-1)}} = 1 - \mathcal{C}\sqrt{rac{n}{2m}}.$$

Theorem (For class $\mathcal{G}_{n,p}$)

Fix $\delta > 0$ and let $p > (\frac{1}{2} + \delta)\log(n)/n$. Let d = p(n-1) denote the expected degree of a vertex. Let \tilde{G} be the giant component of the Erdös-Rényi graph. For every fixed $\varepsilon > 0$, there is a constant $C = C(\delta, \varepsilon)$, so that for non-zero eigenvalues of $\tilde{\Delta}$,

$$\lambda(\tilde{G}) := \max_{\lambda_k > 0} (|1 - \lambda_k|) \le rac{C}{\sqrt{d}} = C \sqrt{rac{n}{2m}}$$

with probability at least $1 - Cn \exp(-(2 - \varepsilon)d) - C \exp(-d^{1/4}\log(n))$.

Spectral Theory	Numerical Results	Proof of Concentration	Graph Partitions. Cheeger Constant
0000			

The absolute spectral gap $\lambda(G)$

The main result in [8] says that for connected graphs w/h.p.:

$$\lambda_1 \geq 1 - rac{\mathcal{C}}{\sqrt{ ext{Average Degree}}} = 1 - rac{\mathcal{C}}{\sqrt{p(n-1)}} = 1 - \mathcal{C}\sqrt{rac{n}{2m}}.$$

Theorem (For class $\Gamma^{n,m}$)

Fix $\delta > 0$ and let $m > \frac{1}{2}(\frac{1}{2} + \delta)n \log(n)$. Let $d = \frac{2m}{n}$ denote the expected degree of a vertex. Let \tilde{G} denote the giant component of the Erdös-Rényi graph. For every fixed $\varepsilon > 0$, there is a constant $C = C(\delta, \varepsilon)$, so that for non-zero eigenvalues of $\tilde{\Delta}$,

$$\lambda(\tilde{G}) := \max_{\lambda_k > 0} (|1 - \lambda_k|) \le rac{C}{\sqrt{d}} = C \sqrt{rac{n}{2m}}$$

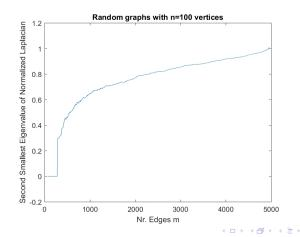
with probability at least $1 - Cn \exp(-(2 - \varepsilon)d) - C \exp(-d^{1/4}\log(n))$.

Spectral Theory	Numerical Results	Proof of Concentration	Graph Partitions. Cheeger Constant
	0000		

Random graphs

 λ_1 for random graphs

Results for n = 100 vertices: $\lambda_1(\tilde{G}) \approx 1 - \frac{c}{\sqrt{m}}$.

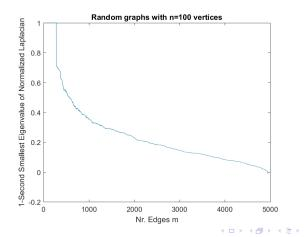


Spectral Theory	Numerical Results	Proof of Concentration	Graph Partitions. Cheeger Constant
	0000		

Random graphs

 $1-\lambda_1$ for random graphs

Results for n = 100 vertices: $1 - \lambda_1(\tilde{G}) \approx \frac{c}{\sqrt{m}}$.

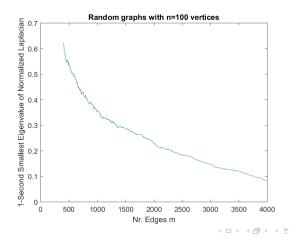


Spectral Theory	Numerical Results	Proof of Concentration	Graph Partitions. Cheeger Constant
	0000		

Random graphs

 $1 - \lambda_1$ for random graphs

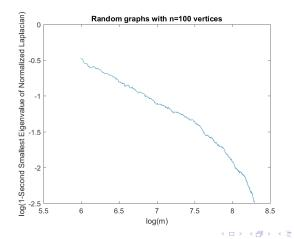
Results for n = 100 vertices: $1 - \lambda_1(\tilde{G}) \approx \frac{c}{\sqrt{m}}$. Detail.



Spectral Theory	Numerical Results	Proof of Concentration	Graph Partitions. Cheeger Constant
	0000		

Random graphs $log(1 - \lambda_1)$ vs. log(m) for random graphs

Results for n = 100 vertices: $log(1 - \lambda_1(\tilde{G})) \approx b_0 - \frac{1}{2}log(m)$.



Spectral Theory	Numerical Results	Proof of Concentration ●○	Graph Partitions. Cheeger Constant

The absolute spectral gap Proof

How to obtain such estimates? Following [4]: First note: $\lambda_i = 1 - \lambda_i (D^{-1/2}AD^{-1/2})$. Thus

$$\lambda(G) = \max_{1 \le i \le n-1} |1 - \lambda_i| = ||D^{-1/2}AD^{-1/2}|| = \sqrt{\lambda_{max}((D^{-1/2}AD^{-1/2})^2)}$$

Ideas:

• For
$$X = D^{-1/2}AD^{-1/2}$$
, and any positive integer $k > 0$,

$$\lambda_{max}(X^2) = \left(\lambda_{max}(X^{2k})\right)^{1/k} \le \left(trace(X^{2k})\right)^{1/k}$$

(Markov's inequality)

$$Prob\{\lambda(G) > t\} = Prob\{\lambda(G)^{2k} > t^{2k}\} \leq \frac{1}{t^{2k}}\mathbb{E}[trace(X^{2k})].$$

Spectral Theory	Numerical Results	Proof of Concentration ○●	Graph Partitions. Cheeger Constant
The sheet			

The absolute spectral gap Proof (2)

Consider the easier case when D = dI (all vertices have the same degree):

$$\mathbb{E}[trace(X^{2k})] = \frac{1}{d^{2k}}\mathbb{E}[trace(A^{2k})].$$

The expectation turns into numbers of 2k-cycles and loops. Combinatorial kicks in ...

Spectral Theory	Numerical Results	Proof of Concentration ○●	Graph Partitions. Cheeger Constant

The absolute spectral gap Proof (2)

Consider the easier case when D = dI (all vertices have the same degree):

$$\mathbb{E}[trace(X^{2k})] = \frac{1}{d^{2k}}\mathbb{E}[trace(A^{2k})].$$

The expectation turns into numbers of 2k-cycles and loops. Combinatorial kicks in ...

Remark

Bernstein's "trick" (Chernoff bound) for $X \ge 0$, (the "Laplace method")

$$Prob\{X \leq t\} = Prob\{e^{-sX} \geq e^{-st}\} \leq \inf_{s \geq 0} \frac{\mathbb{E}[e^{-sX}]}{e^{-st}} = \inf_{s \geq 0} e^{st} \int_0^\infty e^{-sx} p_X(x) dx$$

If $P\{X < t\} > 0$ then the infimum is achieved, hence it becomes a minimum.

Such bounds give exponential decay instead of $\frac{1}{t}$ or $\frac{1}{t^2}$.

Radu Balan (UMD)

Spectral Theory	Numerical Results	Proof of Concentration	Graph Partitions. Cheeger Constant •000000
The Cheeg	ger constant		

Fix a graph $G = (\mathcal{V}, \mathcal{E})$ with *n* vertices and *m* edges. We try to find an optimal partition $\mathcal{V} = A \cup B$ that minimizes a certain quantity. Here are the concepts:

For two disjoint sets of vertices A and B, E(A, B) denotes the set of edges that connect vertices in A with vertices in B:

$$E(A,B) = \{(x,y) \in \mathcal{E} \ , \ x \in A \ , \ y \in B\}.$$

2 The *volume* of a set of vertices is the sum of its degrees:

$$vol(A) = \sum_{x \in A} d_x.$$

③ For a set of vertices A, denote $\overline{A} = \mathcal{V} \setminus A$ its complement.

Spectral Theory	Numerical Results	Proof of Concentration	Graph Partitions. Cheeger Constant 0000000
The Cheeg	er constant		

h_G

The Cheeger constant h_G is defined as

$$h_G = \min_{S \subset \mathcal{V}} \frac{|E(S,\bar{S})|}{\min(vol(S), vol(\bar{S}))}.$$

Remark

It is a min edge-cut problem: This means, find the minimum number of edges that need to be cut so that the graph becomes disconnected, while the two connected components are not too small.

There is a similar min vertex-cut problem, where E(S, S) is replaced by $\delta(S)$, the set of boundary points of S (the constant is denoted by g_G).

Remark

The graph is connected iff $h_G > 0$.

Spectral Theory	Numerical Results	Proof of Concentration	Graph Partitions. Cheeger Constant

The Cheeger inequalities h_G and λ_1

See [2](ch.2):

Theorem

For a connected graph

$$2h_G \ge \lambda_1 > 1 - \sqrt{1 - h_G^2} > \frac{h_G^2}{2}.$$

Equivalently:

$$\sqrt{2\lambda_1} > \sqrt{1-(1-\lambda_1)^2} > h_G \geq \frac{\lambda_1}{2}.$$

Why is it interesting: finding the exact h_G is a NP-hard problem.

Spectral Theory	Numerical Results	Proof of Concentration	Graph Partitions. Cheeger Constant

The Cheeger inequalities Proof of upper bound

Why the upper bound: $2h_G \ge \lambda_1$? All starts from understanding what λ_1 is:

$$\Delta 1 = 0
ightarrow ilde{\Delta} D^{1/2} 1 = 0$$

Hence an eigenvector associated to $\lambda_0 = 0$ is

$$g^0 = (\sqrt{d_1}, \sqrt{d_2}, \cdots, \sqrt{d_n})^T.$$

The eigenpair (λ_1, g^1) is given by a solution of the following optimization problem:

$$\lambda_1 = \min_{h \perp g^0} \frac{\langle \tilde{\Delta} h, h \rangle}{\langle h, h \rangle}$$

In particular any h so that $\langle h, g^0 \rangle = \sum_{k=1}^n h_k \sqrt{d_k} = 0$ satisfies $\langle \tilde{\Delta}h, h \rangle \geq \lambda_1 \|h\|^2.$

Spectral Theory	Numerical Results	Proof of Concentration	Graph Partitions. Cheeger Constant

The Cheeger inequalities Proof of upper bound (2)

Assume that we found the optimal partition $(A = S, B = \overline{S})$ of \mathcal{V} that minimizes the edge-cut.

Define the following particular *n*-vector:

$$h_k = \left\{egin{array}{c} rac{\sqrt{d_k}}{ ext{vol}(A)} & ext{if} \quad k \in A = S \ -rac{\sqrt{d_k}}{ ext{vol}(B)} & ext{if} \quad k \in B = \mathcal{V} \setminus S \end{array}
ight.$$

One checks that $\sum_{k=1}^{n} h_k \sqrt{d_k} = 1 - 1 = 0$, and $||h||^2 = \frac{1}{vol(A)} + \frac{1}{vol(B)}$. But:

$$\langle \tilde{\Delta}h,h
angle = \sum_{(i,j):A_{i,j}=1} (rac{h_i}{\sqrt{d_i}} - rac{h_j}{\sqrt{d_j}})^2 = |E(A,B)| \left(rac{1}{\mathit{vol}(A)} + rac{1}{\mathit{vol}(B)}
ight)^2.$$

Thus:

$$2h_{G} = \frac{2|E(A,B)|}{\min(vol(A),vol(B))} \ge |E(A,B)| \left(\frac{1}{vol(A)} + \frac{1}{e^{-vol(B)}}\right) \ge \lambda_{1}.$$
Radu Balan (UMD)
Cheeger
March 30, 2023

	Graph Partitions. Cheeger Constant
Min-cut Problems	

The proof of the upper bound in Cheeger inequality reveals a "good" initial guess of the optimal partition:

- Compute an eigenpair (λ_1, g^1) associated to the second smallest eigenvalue;
- Ø Form the partition:

$$S = \{k \in \mathcal{V} \ , \ g_k^1 \ge 0\} \ , \ ar{S} = \{k \in \mathcal{V} \ , \ g_k^1 < 0\}$$

Spectral Theory	Numerical Results	Proof of Concentration	Graph Partitions. Cheeger Constant
Min-cut P	roblems		

Weighted Graphs

The Cheeger inequality holds true for weighted graphs, $G = (\mathcal{V}, \mathcal{E}, W)$.

• $\Delta = D - W$, $D = diag(w_i)_{1 \le i \le n}$, $w_i = \sum_{j \ne i} w_{i,j}$

•
$$\tilde{\Delta} = D^{\#/2} \Delta D^{\#/2} = I - D^{-1/2} W D^{-1/2}$$

• $eigs(\tilde{\Delta}) \subset [0, 2]$ • $h_{C} = \min_{C} \frac{\sum_{x \in S, y \in \tilde{S}} W_{x,y}}{\sum_{x \in S, y \in \tilde{S}} W_{x,y}} : D = diag(W)$

•
$$h_G = \min_S \frac{1}{\min(\sum_{x \in S} D_{x,x}, \sum_{y \in \overline{S}} D_{y,y})}; D = diag(W \cdot 1).$$

•
$$2h_G \geq \lambda_1 \geq 1 - \sqrt{1 - h_G^2}$$

 Good initial guess for optimal partition: Compute the eigenpair (λ₁, g¹) associated to the second smallest eigenvalue of Δ̃; set:

$$S = \{k \in \mathcal{V} \ , \ g_k^1 \ge 0\} \ , \ ar{S} = \{k \in \mathcal{V} \ , \ g_k^1 < 0\}$$

Spectral Theory	Numerical Results	Proof of Concentration	Graph Partitions. Cheeger Constant

References

- B. Bollobás, **Graph Theory. An Introductory Course**, Springer-Verlag 1979. **99**(25), 15879–15882 (2002).
- F. Chung, Spectral Graph Theory, AMS 1997.
- F. Chung, L. Lu, The average distances in random graphs with given expected degrees, Proc. Nat.Acad.Sci. 2002.
- F. Chung, L. Lu, V. Vu, The spectra of random graphs with Given Expected Degrees, Internet Math. 1(3), 257–275 (2004).
- R. Diestel, **Graph Theory**, 3rd Edition, Springer-Verlag 2005.
- P. Erdös, A. Rényi, On The Evolution of Random Graphs
- G. Grimmett, **Probability on Graphs. Random Processes on Graphs and Lattices**, Cambridge Press 2010.

Spectral Theory	Numerical Results	Proof of Concentration	Graph Partitions. Cheeger Constant

- C. Hoffman, M. Kahle, E. Paquette, Spectral Gap of Random Graphs and Applications to Random Topology, arXiv: 1201.0425 [math.CO] 17 Sept. 2014.
- J. Leskovec, J. Kleinberg, C. Faloutsos, Graph Evolution: Densification and Shrinking Diameters, ACM Trans. on Knowl.Disc.Data, $\mathbf{1}(1)$ 2007.