Permutation Invariance and Combinatorial Optimizations with Graph Deep Learning

Radu Balan

Department of Mathematics, CSCAMM and NWC University of Maryland, College Park, MD

April 1-3, 2019

Workshop on "Dimension reduction in physical and data sciences" Duke University, Durham NC 27708

Optimizations using Deep Learning

Acknowledgments



"This material is based upon work partially supported by the National Science Foundation under grant no. DMS-1413249 and LTS under grant H9823013D00560049. Any opinions, findings, and conclusions or recommendations expressed in this material are those of the author(s) and do not necessarily reflect the views of the National Science Foundation."

Collaborators:

Naveed Haghani (UMD) Maneesh Singh (Verisk) Debdeep Bhattacharya (GWU)

Table of Contents:

1 Permutation Invariant Representations

- Theory
- Numerical Results

2 Optimizations using Deep Learning

◆□▶ ◆□▶ ◆注▶ ◆注▶ 注 のへで

- Constructions
- DNN as UA
- Numerical Results

Theory

Permutation Invariant induced Representations

Consider the equivalence relation \sim on $\mathbb{R}^{n \times d}$ indiced by the group of permutation S_n : for any $X, X' \in \mathbb{R}^{n \times d}$,

$$X \sim X' \iff X' = PX$$
, for some $P \in S_n$

Let $\mathbb{M} = \mathbb{R}^{n \times d} / \sim$ be the quotient space endowed with the natural distance induced by Frobenius norm $\|\cdot\|_F$

$$d(\hat{X}_1, \hat{X}_2) = \min_{P \in S_n} \|X_1 - PX_2\|_F$$
, $\hat{X}_1, \hat{X}_2 \in \mathbb{M}$.

Theory

Permutation Invariant induced Representations

Consider the equivalence relation \sim on $\mathbb{R}^{n \times d}$ indiced by the group of permutation S_n : for any $X, X' \in \mathbb{R}^{n \times d}$,

$$X \sim X' \iff X' = PX$$
, for some $P \in S_n$

Let $\mathbb{M} = \mathbb{R}^{n \times d} / \sim$ be the quotient space endowed with the natural distance induced by Frobenius norm $\| \cdot \|_F$

$$d(\hat{X}_1, \hat{X}_2) = \min_{P \in S_n} \|X_1 - PX_2\|_F$$
, $\hat{X}_1, \hat{X}_2 \in \mathbb{M}$.

The Problem: Construct a Lipschitz embedding $\hat{\alpha} : \mathbb{M} \to \mathbb{R}^m$, i.e., an integer m = m(n, d), a map $\alpha : \mathbb{R}^{n \times d} \to \mathbb{R}^m$ and a constant $L = L(\alpha) > 0$ so that for any $X, X' \in \mathbb{R}^{n \times d}$,

• If
$$X \sim X'$$
 then $\alpha(X) = \alpha(X')$
• If $\alpha(X) = \alpha(X')$ then $X \sim X'$
• $\|\alpha(X) - \alpha(X')\|_2 \le L d(\hat{X}, \hat{X'})$

イロト イポト イヨト イヨト 三日

Theory

Motivation (1) Graph Learning Problems

Consider data graphs such as: social networks, transportation networks, citation networks, chemical networks, protein networks, biological networks, etc. Each such network is modeled as a (weighted) graph $(\mathcal{V}, \mathcal{E}, A)$ of *n* nodes, and a set of feature vectors $\{x_1^T, \dots, x_n^T\} \subset \mathbb{R}^d$ that

form the matrix
$$X = \begin{bmatrix} x_1 \\ \vdots \\ x_n^T \end{bmatrix} \in \mathbb{R}^{n \times d}.$$

Two important problems involving a map $f : (A, X) \rightarrow f(A, X)$:

- classification: $f(A, X) \in \{1, 2, \dots, c\}$
- **②** regression/prediction: $f(A, X) \in \mathbb{R}$.

In each case we expect the task to be invariant to vertices permutation: $f(PAP^T, PX) = f(A, X)$, for every $P \in S_n$.

Optimizations using Deep Learning

Theory

Motivation (2) Graph Convolutive Networks (GCN)

Kipf and Welling ('16) introduced a network structure that performs local processing according to a modified adjacency matrix:

$$\begin{array}{c} A \\ \hline \\ X \end{array} Y_1 = \sigma(\tilde{A} X W_1 + B_1) \end{array} Y_2 = \sigma(\tilde{A} Y_1 W_2 + B_2) \qquad \dots \qquad Y_L = \sigma(\tilde{A} Y_{L-1} W_L + B_L) \end{array}$$

 $\tilde{A} = D^{-1/2}(I + A)D^{-1/2}$, where A is the adjacency matrix, or the graph weight matrix, D is the diagonal with vertex degrees; σ is the activation map. An L-layer GCN has parameters $(W_1, B_1, \dots, W_L, B_L)$.

Optimizations using Deep Learning

Theory

Motivation (2) Graph Convolutive Networks (GCN)

Kipf and Welling ('16) introduced a network structure that performs local processing according to a modified adjacency matrix:

$$A$$

$$Y_{1} = \sigma(\tilde{A} XW_{1} + B_{1})$$

$$Y_{2} = \sigma(\tilde{A} Y_{1}W_{2} + B_{2})$$

$$...$$

$$Y_{L} = \sigma(\tilde{A} Y_{L-1}W_{L} + B_{L})$$

$$Y$$

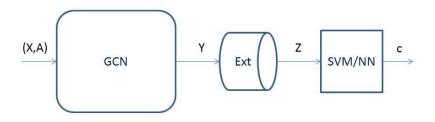
 $\tilde{A} = D^{-1/2}(I + A)D^{-1/2}$, where A is the adjacency matrix, or the graph weight matrix, D is the diagonal with vertex degrees; σ is the activation map. An L-layer GCN has parameters $(W_1, B_1, \dots, W_L, B_L)$.

Assume $B_i = PB_i$. Note the *covariance property*: for any $P \in S_n$, $(A, X) \mapsto (PAP^T, PX)$ and $Y \mapsto PY$.

Theory



The two learning tasks (classification or regression) can be solved by the following scheme:



where Ext is a permutation invariant feature EXTractor, and SVM/NN is a single-layer or a deep neural network (Support Vector Machine or a Fully Connected Neural Network).

The purpose of this (part of the) talk is to analyze the *Ext* component.


Optimizations using Deep Learning

Theory

Motivation (4) Enzyme Classification Example

Protein Dataset where task is classification into *enzyme* vs. *non-enzyme*. Dataset: 450 enzymes and 450 non-enzymes. Architecture (ReLU activation):

- GCN with L = 3 layers and d = 25 feature vectors in each layer;
- No Permutation Invariant Component: *Ext* = *Identity*
- Fully connected NN with dense 3-layers and 120 internal units.



Theory

Optimizations using Deep Learning

The Measure Theoretic Embedding

First approach: Consider the map

$$\mu: \mathbb{M} \to \mathcal{P}(\mathbb{R}^d) \ , \ \mu(X)(x) = \frac{1}{n} \sum_{k=1}^n \delta(x - x_k)$$

where $\mathcal{P}(\mathbb{R}^d)$ denotes the convex set of probability measures over \mathbb{R}^d , and δ denotes the Dirac measure.

Clearly
$$\mu(X') = \mu(X)$$
 iff $X' = PX$ for some $P \in S_n$.

Main drawback: $\mathcal{P}(\mathbb{R}^d)$ is infinite dimensional!

Optimizations using Deep Learning

Theory

Finite Dimensional Embeddings Architectures

Two classes of extractors:

- Pooling Map based on Max pooling
- Readout Map based on Sum pooling

Optimizations using Deep Learning

Theory

Finite Dimensional Embeddings Architectures

Two classes of extractors:

- Pooling Map based on Max pooling
- Readout Map based on Sum pooling

Intuition in the case d = 1: Max pooling:

$$\lambda:\mathbb{R}^n\to\mathbb{R}^n \ , \ \lambda(x)=(x_{\pi(k)})_{k=1}^n \ , \ x_{\pi(1)}\geq x_{\pi(2)}\geq \cdots \geq x_{\pi(n)}$$

Optimizations using Deep Learning

< ロ > < 同 > < 三 > < 三 > 、

Theory

Finite Dimensional Embeddings Architectures

Two classes of extractors:

- Pooling Map based on Max pooling
- Readout Map based on Sum pooling

Intuition in the case d = 1: Max pooling:

$$\lambda:\mathbb{R}^n\to\mathbb{R}^n \ , \ \lambda(x)=(x_{\pi(k)})_{k=1}^n \ , \ x_{\pi(1)}\geq x_{\pi(2)}\geq \cdots\geq x_{\pi(n)}$$

Sum pooling:

$$\sigma: \mathbb{R}^n \to \mathbb{R}^n \quad , \quad \sigma(x) = (y_k)_{k=1}^n \quad , \quad y_k = \sum_{j=1}^n \nu(a_k, x_j)$$

where kernel $\nu : \mathbb{R} \times \mathbb{R} \to \mathbb{R}$, e.g. $\nu(a, t) = e^{-(a-t)^2}$, or $\nu(a = k, t) = t^k$.

Theory

Pooling Mapping Approach

Fix a matrix $R \in \mathbb{R}^{d \times D}$. Consider the map:

$$\Lambda: \mathbb{R}^{n \times d} \to \mathbb{R}^{n \times D} \equiv \mathbb{R}^{nD} \ , \ \Lambda(X) = \lambda(XR)$$

where λ acts columnwise (reorders monotonically decreasing each column). Since $\Lambda(\Pi X) = \Lambda(X)$, then $\Lambda : \widehat{\mathbb{R}^{n \times d}} \to \mathbb{R}^{n \times D}$.

Theorem

For any matrix $R \in \mathbb{R}^{n,d+1}$ so that any $n \times n$ submatrix is invertible, there is a subset $Z \subset \widehat{\mathbb{R}^{n \times d}}$ of zero measure so that $\Lambda : \widehat{\mathbb{R}^{n \times d}} \setminus Z \to \mathbb{R}^{n \times d+1}$ is faithful (i.e., injective).

No known tight bound yet as to the minimum D = D(n, d) so that there is a matrix R so that Λ is faithful (injective). However, due to local linearity, if Λ is faithful (injective), then it is stable.

Optimizations using Deep Learning


Numerical Results

Enzyme Classification Example Extraction with the Hadamard Matrix

Protein Dataset where task is classification into *enzyme* vs. *non-enzyme*. Dataset: 450 enzymes and 450 non-enzymes.

Architecture (ReLU activation):

- GCN with L = 3 layers and d = 25 feature vectors in each layer;
- $Ext = \Lambda$, $Z = \lambda(YR)$ with R = [I Hadamard]. D = 50, m = 50.
- Fully connected NN with dense 3-layers and 120 internal units.



Optimizations using Deep Learning

Numerical Results

Readout Mapping Approach Kernel Sampling

Consider:

$$\Phi: \mathbb{R}^{n \times d} \to \mathbb{R}^m \quad , \quad (\Phi(X))_j = \sum_{k=1}^n \nu(a_j, x_k) \text{ or } (\Phi(X))_j = \prod_{k=1}^n \nu(a_j, x_k)$$

where $\nu : \mathbb{R}^d \times \mathbb{R}^d \to \mathbb{R}$ is a kernel, and x_1, \dots, x_n denote the rows of matrix X.

Known solutions: If $m = \infty$, then there exists a Φ that is globally faithful (injective) and stable on compacts.

Interesting mathematical connexion: On compacts, some kernels ν define Repreducing Kernel Hilberts Spaces (RKHSs) and yield a decomposition

$$(\Phi(X))_j = \sum_{p \ge 1} \sigma_p f_p(a_j) g_p(X)$$

Optimizations using Deep Learning

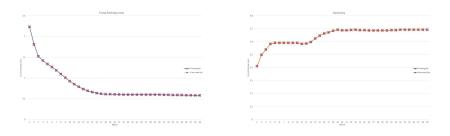
Numerical Results

Enzyme Classification Example Feature Extraction with Exponential Kernel Sampling

Protein Dataset where task is classification into *enzyme* vs. *non-enzyme*. Dataset: 450 enzymes and 450 non-enzymes.

Architecture (ReLU activation):

- GCN with L = 3 layers and d = 25 feature vectors in each layer;
- $Ext: Z_j = \sum_{k=1}^n exp(-\pi ||y_k z_j||)$ with m = 120 and z_j random.
- Fully connected NN with dense 3-layers and 120 internal units.




Optimizations using Deep Learning

Numerical Results

Enzyme Classification Example No Permutation Invariance, but Data Augmentation

Protein Dataset where task is classification into *enzyme* vs. *non-enzyme*. Dataset: 450 enzymes and 450 non-enzymes. Data was augmented using 10 random permutation for each training dataset. Architecture (ReLU activation):

- GCN with L = 3 layers and d = 25 feature vectors in each layer;
- No Permutation Invariant Component: *Ext* = *Identity*
- Fully connected NN with dense 3-layers and 120 internal units.



Optimizations using Deep Learning

Numerical Results

Readout Mapping Approach Polynomial Expansion - Quadratics

Another interpretation of the moments for d = 1: coefficients of linear expansion

$$P(X) = \frac{1}{n} \sum_{k=1}^{n} (X - x_k)^n = X^n + \sum_{k=1}^{n} a_k X^{n-k}$$

Optimizations using Deep Learning

Numerical Results

Readout Mapping Approach Polynomial Expansion - Quadratics

Another interpretation of the moments for d = 1: coefficients of linear expansion

$$P(X) = \frac{1}{n} \sum_{k=1}^{n} (X - x_k)^n = X^n + \sum_{k=1}^{n} a_k X^{n-k}$$

For d > 1, consider the quadratic *d*-variate polynomial:

$$P(Z_1, \dots, Z_d) = \prod_{k=1}^n \left((Z_1 - x_k(1))^2 + \dots + (Z_d - x_k(d))^2 \right)$$
$$= \sum_{p_1, \dots, p_d=0}^{2n} a_{p_1, \dots, p_d} Z_1^{p_1} \cdots Z_d^{p_d}$$

Encoding complexity:

$$m = O\left(\begin{array}{c} 2n+d\\ d\end{array}\right) \sim (2n)^d.$$
Rep and Opt
$$04/02/2019$$

Radu Balan (UMD)

Rep and Opt

Numerical Results

Algebraic Embedding Encoding using Complex Roots

Optimizations using Deep Learning

Idea: Consider the case d = 2. Then each $x_1, \dots, x_n \in \mathbb{R}^2$ can be replaced by *n* complex numbers $z_1, \dots, z_n \in \mathbb{C}$, $z_k = x_k(1) + ix_k(2)$. Then consider the complex polynomial:

$$Q(z) = \prod_{k=1}^{n} (z - z_k) = z^n + \sum_{k=1}^{n} \sigma_k z^{n-k}$$

which requires n complex numbers, or 2n real numbers.

Numerical Results

Algebraic Embedding Encoding using Complex Roots

Optimizations using Deep Learning

Idea: Consider the case d = 2. Then each $x_1, \dots, x_n \in \mathbb{R}^2$ can be replaced by *n* complex numbers $z_1, \dots, z_n \in \mathbb{C}$, $z_k = x_k(1) + ix_k(2)$. Then consider the complex polynomial:

$$Q(z) = \prod_{k=1}^{n} (z - z_k) = z^n + \sum_{k=1}^{n} \sigma_k z^{n-k}$$

which requires *n* complex numbers, or 2n real numbers. For d > 3 encode each combination of two columns of $X \in \mathbb{R}^{n \times d}$: Total of d(d-1)/2 combinations, each using 2n real numbers.

Encoding complexity: m = nd(d-1)

Constructions

Combinatorial Optimization Problems Approach

Consider the class of combinatorial problems,

 $\begin{array}{ll} maximize & J(\Pi; Input) \\ \text{subject to:} \\ \Pi \in S_n \end{array}$

where *Input* stands for a given set input data, and S_n denotes the symmetric group of permutation matrices.

We analyze two specific objective functions:

- Linear Assignment, $J(\Pi; C) = trace(\Pi C^T)$
- **2** Quadratic Assignment, $J(\Pi; A, B) = trace(\Pi A \Pi^T B)$

Idea: Use a two-step procedure:

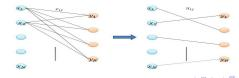
- Perform a latent representation of the Input Data using a Graph Convolutive Network;
- Apply a direct algorithm (e.g., a greedy-type algorithm) or solve a convex optimization problem to obtain an estimate of the optimal Π_{20,0}

Radu Balan (UMD)

The Linear Assignment Problem

Consider a $N \times R$ cost/reward matrix $C = (C_{i,j})_{1 \le i \le N, 1 \le j \le R}$ of non-negative entries associated to edge connections between two sets of nodes, $\{x_1, \dots, x_N\}$ and $\{y_1, \dots, y_R\}$ with $N \ge R$. The problem is to find the minimum cost/maximum reward matching/assignment, namely:

$$\begin{array}{ll} \mbox{minimize}/\mbox{maximize} & \sum_{i=1}^{N} \sum_{j=1}^{R} \pi_{i,j} C_{i,j} = trace(\Pi \tilde{C}^{T}) \\ \mbox{subject to:} \\ \pi_{i,j} \in \{0,1\} , \ \forall i,j \\ \sum_{i=1}^{N} \pi_{i,j} = 1 , \ \forall 1 \leq j \leq R \\ \sum_{j=1}^{R} \pi_{i,j} \leq 1 , \ \forall 1 \leq i \leq N \end{array}$$



Quadratic Assignment Problem

Consider two symmetric (and positive semidefinite) matrices $A, B \in \mathbb{R}^{n \times n}$. The *quadratic assignment problem* asks for the solution of

> maximize trace($\Pi A \Pi^T B$) subject to: $\Pi \in S_n$

In turns this is equivalent to the minimization problem:

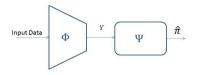
$$\begin{array}{ll} \text{minimize} & \|\Pi A - B\Pi\|_F^2 \\ \text{subject to:} \\ \Pi \in S_n \end{array}$$

In the case A, B are graph Laplacian, an efficient solution to this optimization problem would solve the millenium problem of whether two graphs are isomorphic.

Radu Balan (UMD)

Novel Approach: Optimization in a Latent Representation Domain

Idea: Perform a two-step procedure: (1) perform a nonlinear representation of the input data; (2) perform optimization in the representation space.



The nonlinear representation map Φ : Input Data \mapsto Y is implemented using a GCN.

The Optimization map $\Psi: Y \mapsto \hat{\pi}$ can be implemented using a specific nonlinear map (e.g., greedy algorithm, or turning into stochastic matrix) or by solving a convex optimization problem.

Graph Convolutive Networks (GCN)

Kipf and Welling introduced a network structure that performs local processing according to a modified adjacency matrix:

$$A \longrightarrow Y_1 = \sigma(\tilde{A} X W_1 + B_1) \longrightarrow Y_2 = \sigma(\tilde{A} Y_1 W_2 + B_2) \dots Y_L = \sigma(\tilde{A} Y_{L-1} W_L + B_L) \xrightarrow{Y}$$

Here $\tilde{A} = I + A$, where A is an input adjacency matrix, or graph weight matrix. The *L*-layer GCN has parameters $(W_1, B_1, W_2, B_2, \dots, W_L, B_L)$. As activation map σ we choose the ReLU (Rectified Linear Unit).

Optimizations using Deep Learning

Constructions

Linear Assignment Problems using GCN

The GCN design: Consider the GCN with N + R nodes, adjacency/weight matrix $\mathbf{A} = \begin{bmatrix} 0 & C \\ C^T & 0 \end{bmatrix}$ and data matrix $X = \begin{bmatrix} \nu(C(i, :)) \\ \nu(C^T(j, :)) \end{bmatrix}$.

Linear Assignment Problems using GCN

The GCN design: Consider the GCN with N + R nodes, adjacency/weight matrix $\mathbf{A} = \begin{bmatrix} 0 & C \\ C^T & 0 \end{bmatrix}$ and data matrix $X = \begin{bmatrix} \nu(C(i, :)) \\ \nu(C^T(j, :)) \end{bmatrix}$. Key observation: When $C = uv^T$, that is, when the cost matrix is rank one then:

- **O** Objective Function: $J(\Pi; C) = u^T \Pi v = \langle \Pi v, u \rangle$
- **3** GCN output when no bias $(B_j = 0)$: $\Gamma = \begin{vmatrix} \Gamma_1 \\ \Gamma_2 \end{vmatrix}$ satisfies $\Gamma_1 \Gamma_2^T = \alpha C$.

Consequence: the "greedy" algorithm produces the optimal solution.

・ロト・日本・日本・日本・日本・日本

Linear Assignment Problems using GCN

The GCN design: Consider the GCN with N + R nodes, adjacency/weight matrix $\mathbf{A} = \begin{bmatrix} 0 & C \\ C^T & 0 \end{bmatrix}$ and data matrix $X = \begin{bmatrix} \nu(C(i, :)) \\ \nu(C^T(j, :)) \end{bmatrix}$. Key observation: When $C = uv^T$, that is, when the cost matrix is rank one then:

- **O** Objective Function: $J(\Pi; C) = u^T \Pi v = \langle \Pi v, u \rangle$
- **3** GCN output when no bias $(B_j = 0)$: $\Gamma = \begin{bmatrix} \Gamma_1 \\ \Gamma_2 \end{bmatrix}$ satisfies $\Gamma_1 \Gamma_2^T = \alpha C$.

Consequence: the "greedy" algorithm produces the optimal solution.

Network Objective: Once trained, the GCN produces a latent representation $Z = \Gamma_1 \Gamma_2^T$ close to the input cost matrix C so that the greedy algorithm applied on Z produces the optimal solution.

▲□▶ ▲□▶ ▲□▶ ▲□▶ ▲□ ● ● ●

Optimizations using Deep Learning

Constructions

Quadratic Assignment Problem using GCN Preliminary result

The GCN Design: Consider the GCN with *n* nodes, adjacency/weight matrix $\mathbf{A} = \begin{bmatrix} 0 & AB \\ BA & 0 \end{bmatrix}$ and data matrix $X = \begin{bmatrix} A \\ B \end{bmatrix}$.

Optimizations using Deep Learning

<ロ> < 回 > < 回 > < 回 > < 回 > < 回 > < 回 > < 回 > < 回 > < 回 > < 回 > < 回 > < 回 > < 回 > < 回 > < 回 > < 回 > < 回 > < 回 > < 回 > < 回 > < 回 > < 回 > < 回 > < 回 > < 回 > < 回 > < 回 > < 回 > < 回 > < 回 > < 回 > < 回 > < 回 > < 回 > < 回 > < 回 > < 回 > < 回 > < 回 > < 回 > < 回 > < 回 > < 回 > < 回 > < 回 > < 回 > < 回 > < 回 > < 回 > < 回 > < 回 > < 回 > < 回 > < 回 > < 回 > < 回 > < 回 > < 回 > < 回 > < 回 > < 回 > < 回 > < 回 > < 回 > < 回 > < 回 > < 回 > < 回 > < 回 > < 回 > < 回 > < 回 > < 回 > < 回 > < 回 > < 回 > < 回 > < 回 > < 回 > < 回 > < 回 > < 回 > < 回 > < 回 > < 回 > < 回 > < 回 > < 回 > < 回 > < 回 > < 回 > < 回 > < 回 > < 回 > < 回 > < 回 > < 回 > < 回 > < 回 > < 回 > < 回 > < 回 > < 回 > < 回 > < 回 > < 回 > < 回 > < 回 > < 回 > < 回 > < 回 > < 回 > < 回 > < 回 > < 回 > < 回 > < 回 > < 回 > < 回 > < 回 > < 回 > < 回 > < 回 > < 回 > < 回 > < 回 > < 回 > < 回 > < 回 > < 回 > < 回 > < 回 > < 回 > < 回 > < 回 > < 回 > < 回 > < 回 > < 回 > < 回 > < 回 > < 回 > < 回 > < 回 > < 回 > < 回 > < 回 > < 回 > < 回 > < 回 > < 回 > < 回 > < 回 > < 回 > < 回 > < 回 > < 回 > < 回 > < 回 > < 回 > < 回 > < 回 > < 回 > < 回 > < 回 > < 回 > < 回 > < 回 > < 回 > < 回 > < 回 > < 回 > < 回 > < 回 > < 回 > < 回 > < 回 > < 回 > < 回 > < 回 > < 回 > < 回 > < 回 > < 回 > < 回 > < 回 > < 回 > < 回 > < 回 > < 回 > < 回 > < 回 > < 回 > < 回 > < 回 > < 回 > < 回 > < □ > < □ > < □ > < □ > < □ > < □ > < □ > < □ > < □ > < □ > < □ > < □ > < □ > < □ > < □ > < □ > < □ > < □ > < □ > < □ > < □ > < □ > < □ > < □ > < □ > < □ > < □ > < □ > < □ > < □ > < □ > < □ > < □ > < □ > < □ > < □ > < □ > < □ > < □ > < □ > < □ > < □ > < □ > < □ > < □ > < □ > < □ > < □ > < □ > < □ > < □ > < □ > < □ > < □ > < □ > < □ > < □ > < □ > < □ > < □ > < □ > < □ > < □ > < □ > < □ > < □ > < □ > < □ > < □ > < □ > < □ > < □ > < □ > < □ > < □ > < □ > < □ > < □ > < □ > < □ > < □ > < □ > < □ > < □ > < □ > < □ > < □ > < □ > < □ > < □ > < □ > < □ > < □ > < □ > < □ > < □ > < □ > < □ > < □ > < □ > < □ > < □ > < □ > < □ > < □ > < □ > < □ > < □ > < □ > < □ > < □ > < □ > < □ > < □ > < □ > < □ > < □ > < □ > < □ > < □ > < □ > < □ > < □ > < □ > < □ > < □ > < □ > < □ > < □ > < □ > < □ > < □ > < □ > < □ > < □ > < □ > < □ > < □ > < □ > < □ > < □ > < □ > < □ > <

Constructions

Quadratic Assignment Problem using GCN Preliminary result

The GCN Design: Consider the GCN with n nodes, adjacency/weight

matrix $\mathbf{A} = \begin{bmatrix} 0 & AB \\ BA & 0 \end{bmatrix}$ and data matrix $X = \begin{bmatrix} A \\ B \end{bmatrix}$. Key observation: When $A = uu^T$ and $B = vv^T$, that is, when the matrices are rank one then:

- Objective function: $J(\Pi; A, B) = (u^T \Pi v)^2 = (\langle \Pi v, u \rangle)^2$
- **2** GCN output when no bias $((B_j = 0): \Gamma = \begin{bmatrix} \Gamma_1 \\ \Gamma_2 \end{bmatrix}$ satisfies

 $\Gamma_1\Gamma_2^T \sim uv^T$.

Consequence: the "greedy" algorithm or the solution to the linear assignment problem associated to uv^T produces the optimal solution.

Optimizations using Deep Learning

Constructions

Quadratic Assignment Problem using GCN Preliminary result

The GCN Design: Consider the GCN with n nodes, adjacency/weight

matrix $\mathbf{A} = \begin{bmatrix} 0 & AB \\ BA & 0 \end{bmatrix}$ and data matrix $X = \begin{bmatrix} A \\ B \end{bmatrix}$. Key observation: When $A = uu^T$ and $B = vv^T$, that is, when the matrices are rank one then:

- Objective function: $J(\Pi; A, B) = (u^T \Pi v)^2 = (\langle \Pi v, u \rangle)^2$
- **2** GCN output when no bias $((B_j = 0): \Gamma = \begin{bmatrix} \Gamma_1 \\ \Gamma_2 \end{bmatrix}$ satisfies

 $\Gamma_1\Gamma_2^T \sim uv^T$.

Consequence: the "greedy" algorithm or the solution to the linear assignment problem associated to uv^T produces the optimal solution. Network Objective: Once trained, the GCN produces a latent representation $Z = \Gamma_1 \Gamma_2^T$ so that the linear assignment problem associated to Z produces the same optimal permutation.

Optimizations using Deep Learning

DNN as UA

Deep Neural Networks as Universal Approximators

$$\begin{array}{l} \textit{minimize}/\textit{maximize} \\ \textit{subject to:} \\ \pi_{i,j} \in \{0,1\} \ , \ \forall i,j \\ \sum_{i=1}^{N} \pi_{i,j} = 1 \ , \ \forall 1 \leq j \leq R \\ \sum_{j=1}^{R} \pi_{i,j} \leq 1 \ , \ \forall 1 \leq i \leq N \end{array}$$

$$\sum_{i=1}^{N}\sum_{j=1}^{R}\pi_{i,j}C_{i,j}$$

Luckily, the convex relaxation (Linear Program) produces the same optimal solution:

 $\begin{array}{ll} \begin{array}{ll} \mbox{minimize} & \sum_{i=1}^{N} \sum_{j=1}^{R} \pi_{i,j} C_{i,j} \\ \mbox{subject to:} \\ 0 \leq \pi_{i,j} \leq 1 \ , \ \forall i,j \\ \sum_{i=1}^{N} \pi_{i,j} = 1 \ , \ \forall 1 \leq j \leq R \\ \sum_{j=1}^{R} \pi_{i,j} \leq 1 \ , \ \forall 1 \leq i \leq N \end{array}$

Optimizations using Deep Learning

DNN as UA

Deep Neural Networks as Universal Approximators Architectures

The overall system must output feasible solutions $\hat{\pi}$. Our architecture compose two components: (1) a deep neural network (DNN) that outputs a (generally) unfeasible estimate $\bar{\pi}$; (2) an enforcer (*P*) of the feasibility conditions that outputs the estimate $\hat{\pi}$:



Issues:

- **1** DNN architecture: how many layers; how many neurons per layer?
- P, the feasibility enforcer

Radu Balan (UMD)

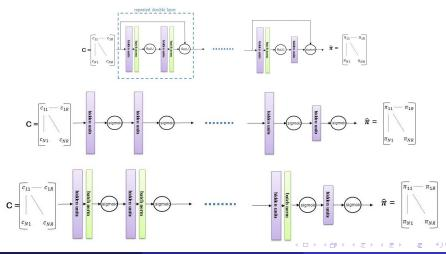
04/02/2019

Optimizations using Deep Learning

DNN as UA

Deep Neural Networks as Universal Approximators $_{\mathsf{DNNs}}$

We studied three architectures:



Optimizations using Deep Learning

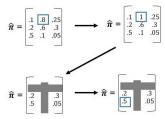
DNN as UA

Deep Neural Networks as Universal Approximators Feasibility Enforcer P

An "optimal" feasibility condition enforcer would minimize some "distance" to the feasibility set. However this may be a very computationally expensive component. An intermediate solution is to alternate between different feasibility conditions (equalities and inequalities) until convergence.

Instead we opt for a simpler and "greedier" approach:

Repeat *R* times: 1. Find (i, j) the largest entry in $\bar{\pi}$ 2. Set $\hat{\pi}_{i,j} = 1$; set to 0 other entries in row *i* and column *j*; 3. Remove row *i* and column *j* from both $\bar{\pi}$ and $\hat{\pi}$.



Optimizations using Deep Learning

DNN as UA

Deep Neural Networks as Universal Approximators Baseline solution: The Greedy Algorithm

The "greedy" enforcer can be modified into a "greedy" optimization algorithm:

• Initialize
$$E=C$$
 and $\hat{\pi}=0_{N imes R}$

Q Repeat R times:

• Find
$$(i,j) = \operatorname{argmin}_{(a,b)} E_{a,b};$$

• Set
$$\hat{\pi}_{i,j} = 1$$
, $\hat{\pi}_{i,l} = 0$ $\forall l \neq j$, $\hat{\pi}_{l,j} = 0$ $\forall l \neq i$;

• Set
$$E_{i,:} = \infty$$
, $E_{:,j} = \infty$

Proposition

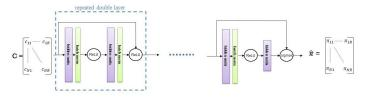
The greedy algorithm produces the optimal solution if there is a positive number $\lambda > 0$ and two nonnegative vectors u, v such that $C = \lambda 1 \cdot 1^T - u \cdot v^T$.

Optimizations using Deep Learning

Numerical Results

Exp.1 : N = 5, R = 4 with ReLU activation

First architecture:



- Number of internal layers: 9
- Number of hidden units per layer: 250
- Batch size: 200; ADAM optimizer
- Loss function: cross-entropy:

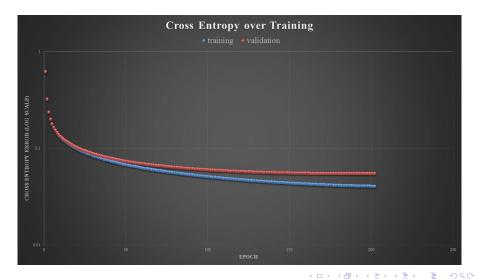
 $\sum_{i,j} \pi_{i,j} (-\log(\hat{\pi}_{i,j})) + (1 - \pi_{i,j}) (-\log(1 - \hat{\pi}_{i,j}))$

- Training data set: 1 million random instances U(0,1) i.i.d.
- Validation set: 20,000 random instances.

Optimizations using Deep Learning

Numerical Results

Exp.1 : N = 5, R = 4 with ReLU activation

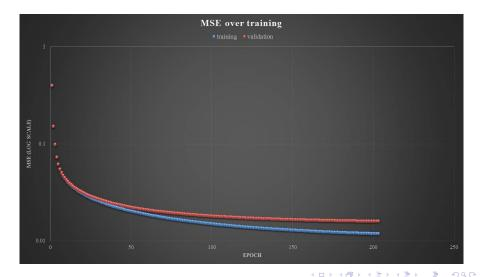


Radu Balan (UMD)

Optimizations using Deep Learning

Numerical Results

Exp.1 : N = 5, R = 4 with ReLU activation

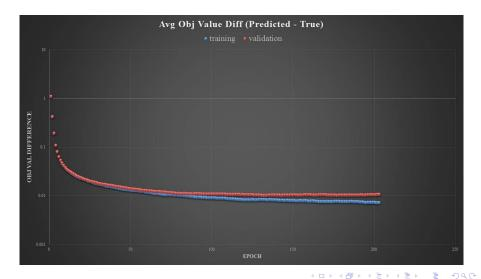


Radu Balan (UMD)

Optimizations using Deep Learning

Numerical Results

Exp.1 : N = 5, R = 4 with ReLU activation

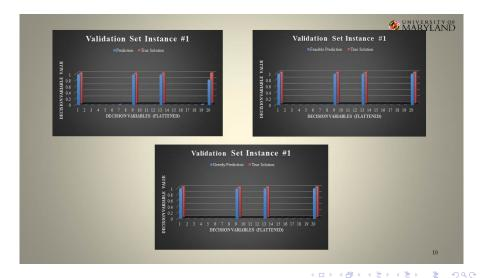


Radu Balan (UMD)

Optimizations using Deep Learning

Numerical Results

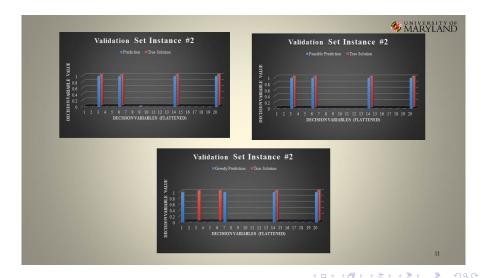
Exp.1 : N = 5, R = 4 with ReLU activation



Optimizations using Deep Learning

Numerical Results

Exp.1 : N = 5, R = 4 with ReLU activation

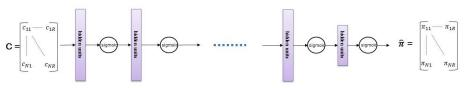


Optimizations using Deep Learning

Numerical Results

Exp.2 : N = 10, R = 8 with sigmoid activation

Second architecture:



- Number of internal layers: 10
- Number of hidden units per layer: 250
- No Batch; ADAM optimizer
- Loss function: cross-entropy:

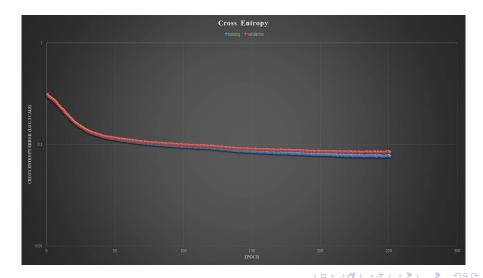
 $\sum_{i,j} \pi_{i,j} (-\log(\hat{\pi}_{i,j})) + (1 - \pi_{i,j}) (-\log(1 - \hat{\pi}_{i,j}))$

- Training data set: 1 million random instances U(0,1) i.i.d.
- Validation set: 20,000 random instances.

Optimizations using Deep Learning

Numerical Results

Exp.2 : N = 10, R = 8 with sigmoid activation

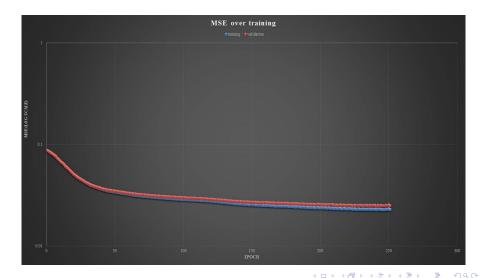


Radu Balan (UMD)

Optimizations using Deep Learning

Numerical Results

Exp.2 : N = 10, R = 8 with sigmoid activation

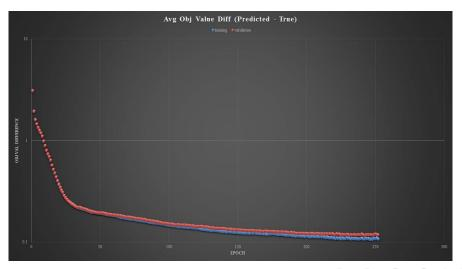


Radu Balan (UMD)

Optimizations using Deep Learning

Numerical Results

Exp.2 : N = 10, R = 8 with sigmoid activation



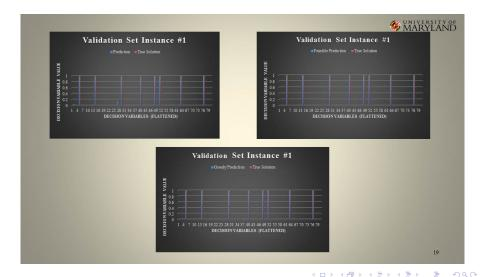
▲□▶▲御▶▲臣▶▲臣▶ 臣 ∽99

04/02/2019

Optimizations using Deep Learning

Numerical Results

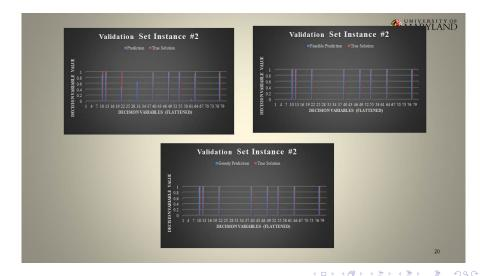
Exp.2 : N = 10, R = 8 with sigmoid activation



Optimizations using Deep Learning

Numerical Results

Exp.2 : N = 10, R = 8 with sigmoid activation



Radu Balan (UMD)

Optimizations using Deep Learning

Numerical Results

Exp.3 : N = 5, R = 4 with sigmoid activation

Second architecture:

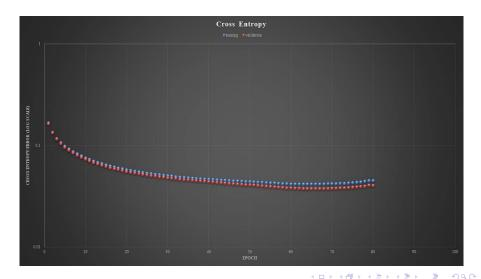


- Number of internal layers: 10
- Number of hidden units per layer: 250
- Batch size 200; ADAM optimizer
- Loss function: cross-entropy: $\sum_{i,i} \pi_{i,i} (-\log(\hat{\pi}_{i,i})) + (1 - \pi_{i,i}) (-\log(1 - \hat{\pi}_{i,i}))$
- Training data set: 500,000 random instances U(0, 1) i.i.d.
- Validation set: 20,000 random instances.

Optimizations using Deep Learning

Numerical Results

Exp.3 : N = 5, R = 4 with sigmoid activation

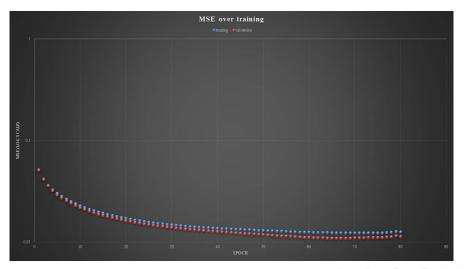


Radu Balan (UMD)

Optimizations using Deep Learning

Numerical Results

Exp.3 : N = 5, R = 4 with sigmoid activation



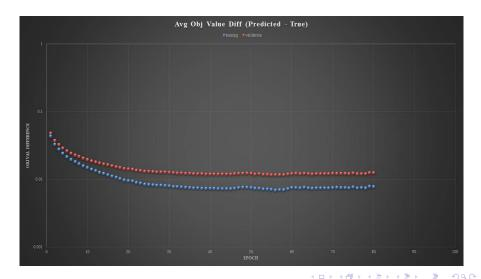
▲ロト★御と★臣と★臣と 臣 の

Radu Balan (UMD)

Optimizations using Deep Learning

Numerical Results

Exp.3 : N = 5, R = 4 with sigmoid activation

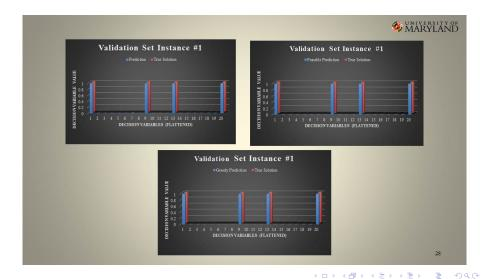


Radu Balan (UMD)

Optimizations using Deep Learning

Numerical Results

Exp.3 : N = 5, R = 4 with sigmoid activation

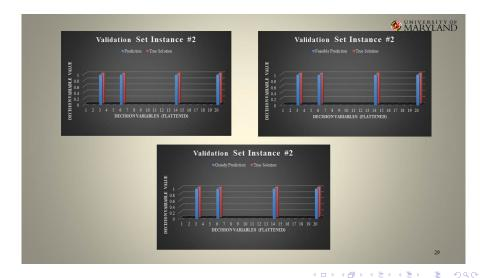


Radu Balan (UMD)

Optimizations using Deep Learning

Numerical Results

Exp.3 : N = 5, R = 4 with sigmoid activation



Radu Balan (UMD)

Optimizations using Deep Learning

Numerical Results

Exp.4 : N = 10, R = 8 with sigmoid activation

Second architecture:




- Number of internal layers: 10
- Number of hidden units per layer: 300
- Batch size 200; ADAM optimizer
- Loss function: cross-entropy: $\sum_{i,i} \pi_{i,i} (-\log(\hat{\pi}_{i,i})) + (1 - \pi_{i,i}) (-\log(1 - \hat{\pi}_{i,i}))$
- Training data set: 500,000 random instances U(0,1) i.i.d.
- Validation set: 20,000 random instances.

Optimizations using Deep Learning

Numerical Results

Exp.4 : N = 10, R = 8 with sigmoid activation

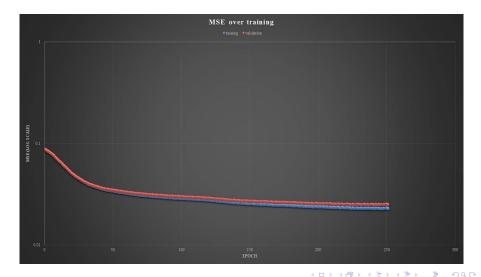


Radu Balan (UMD)

Optimizations using Deep Learning

Numerical Results

Exp.4 : N = 10, R = 8 with sigmoid activation

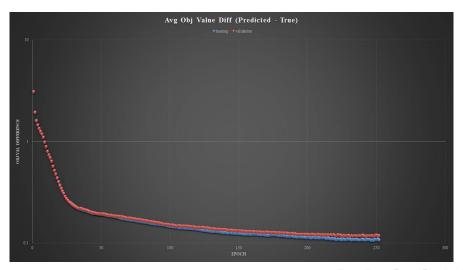


Radu Balan (UMD)

Optimizations using Deep Learning

Numerical Results

Exp.4 : N = 10, R = 8 with sigmoid activation



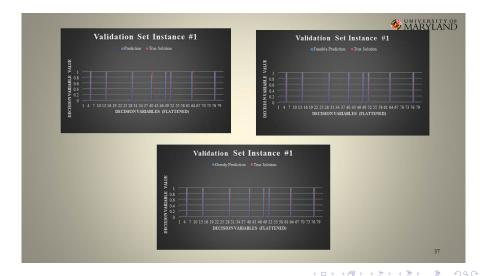
▲ロト▲部ト★ヨト★ヨト ヨーの○

Radu Balan (UMD)

Optimizations using Deep Learning

Numerical Results

Exp.4 : N = 10, R = 8 with sigmoid activation

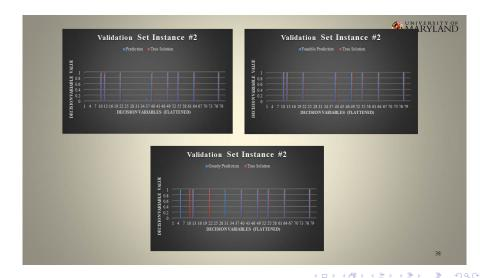


Radu Balan (UMD)

Optimizations using Deep Learning

Numerical Results

Exp.4 : N = 10, R = 8 with sigmoid activation



Radu Balan (UMD)

Bibliography

 M. Andrychowicz, M. Denil, S.G. Colmenarejo, M.W. Hoffman, D. Pfau, T. Schaul, B. Shillingford, N.de Freitas, *Learning to learn by* gradient descent by gradient descent, arXiv:1606.04474v2 [cs.NE]
 T.N. Kipf, M. Welling, Variational Graph Auto-Encoder, arXiv:1611.07308 [stat.ML]
 A. Nowak, S. Villar, A. Bandeira, J. Bruna, Revised Note on Learning Quadratic Assignment with Graph Neural Network, arXiv: 1706.07450 [stat.ML]